

Submitted to

National Assessment and Accreditation Council (NAAC)

By



Karimganj College, Karimganj (Re- accredited by NAAC with 'B' Grade with a CGPA of 2.78) Assam

10th February 2016

The Annual Quality Assurance Report (AQAR) of the IQAC September 1, 2012 to June 30, 2013				
	Part – A			
AQAR for the year	2012-13			
1. Details of the Institution)n			
1.1 NAME OF THE INSTITUTION	KARIMGANJ COLLEGE			
1.2 ADDRESS LINE 1	P.O. : KARIMGANJ			
ADDRESS LINE 2	STATION ROAD			
CITY/TOWN	KARIMGANJ			
STATE	ASSAM			
PIN CODE	788710			
INSTITUTE –EMAIL ADDRESS	karimgnjcollege@gmail.com			
CONTACT NOS	03843-262108			
NAME OF THE HEAD OF THE INS	STITUTION: DR. R. CHAKRABORTY			
TEL. NO. WITH STD CODE:	03843-262108			
MOBILE	9435075755			

NAME OF THE IQAC CO-ORDINATOR:	SRI. SAUMITRA CHOUDHURY
MOBILE:	9435503952
IQAC E-MAIL ADDRESS: iqa	ckc@rediffmail.com
1.3 NAAC Track ID (For ex. MHCOGN I	8879)

OR

1.4 NAAC Executive Committee No. & Date:

(For Example EC/32/A&A/143 dated 3-5-2004. This EC no. is available in the right corner- bottom of your institution's Accreditation Certificate)

1.5 WEBSITE ADRESS

www.karimganjcollege.ac.in

Web-link of the AQAR:

http://www.karimganjcollege.ac.in/AQAR

EC/53/RAR/74 Dated: 04.09.2010

For ex. http://www.ladykeanecollege.edu.in/AQAR2012-13.doc

1.6 Accreditation Details

1

Sl. No.	Cycle	Grade	ade CGPA	Year of	Validity
SI. NO.	Cycle	Grade	COFA	Accreditation	Period
1	1 st Cycle	В		2004	5 years
2	2 nd Cycle	\mathbf{B}^+	2.78	2010	5 years
3	3 rd Cycle				
4	4 th Cycle				

1.7 Date of Establishment of IQAC: DD/MM/YYYY

14/10/2004

1.8 Details of the previous year's AQAR submitted to NAAC after the latest Assessment and Accreditation by NAAC

i. AQAR_2010-11_____(19.12.2011) ii. AQAR_2011-12 and part of 2012-13_____(16/12/2013)

.9 Institutional Status	
University	State Central Deemed Private
Affiliated College	Yes V No

	4			
Constituent College Yes	No			
Autonomous college of UGC Yes	No			
Regulatory Agency approved Institution	Yes No			
(eg. AICTE, BCI, MCI, PCI, NCI)				
Type of Institution Co-education	Men Women			
Urban	Rural Tribal C 2(f) \checkmark UGC 12B \checkmark			
Grant-in-aid + Self Fin	ancing Totally Self-financing			
1.10 Type of Faculty/Programme				
Arts Science Commen	rce 🖌 Law 📄 PEI (Phys Edu	l)		
TEI (Edu) Engineering H	Health Science Management			
Others (Specify) .BCA, DOEACC O level course, CLP				
1.11 Name of the Affiliating University	Assam University, SILCHA	R		
1.12 Special status conferred by Central/ State Go	overnment UGC/CSIR/DST/DBT/ICM	R etc		
Autonomy by State/Central Govt. / University	У			
University with Potential for Excellence	UGC-CPE			
DBT Star Scheme	YES UGC-CE			
UGC-Special Assistance Programme	DST-FIST	YES		

UGC-Innovative PG programmes Any other (<i>Specify</i>)
UGC-COP Programmes
2. IQAC Composition and Activities
2.1 No. of Teachers
2.2 No. of Administrative/Technical staff 02
2.3 No. of students
2.4 No. of Management representatives
2.5 No. of Alumni
2. 6 No. of any other stakeholder and
community representatives
2.7 No. of Employers/ Industrialists
2.8 No. of other External Experts 02
2.9 Total No. of members 11
2.10 No. of IQAC meetings held 01
2.11 No. of meetings with various stakeholders: Faculty Non-Teaching Staff
Students 4 Alumni Others 3
2.12 Has IQAC received any funding from UGC during the year? Yes No
If yes, mention the amount
2.13 Seminars and Conferences (only quality related)
(i) No. of Seminars/Conferences/ Workshops/Symposia organized by the IQAC
Total Nos. International National State Institution Level
(ii) Themes -

2.14 Significant Activities and contributions made by IQAC

- IQAC motivated research publication so 47 papers were published in National and International Journals.
- Teaching days were utilised in the best possible manner.
- Star college activities.

2.15 Plan of Action by IQAC/Outcome

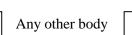
The plan of action chalked out by the IQAC in the beginning of the year towards quality enhancement and the outcome achieved by the end of the year *

Plan of Action	Achievements
 ✓ The renovation and extension work of 1st floor of Physics Block. 	• The work is in progress.
✓ The improvement work of the college play ground.	• The earth filling and boundary wall of the college play ground is completed.
✓ The construction work of the first floor of Chemistry Block.	• Plan and estimate has been prepared and communicated to the Govt. of Assam for approval.
 To organize students' seminars by students of different departments. 	• The practice is continued by many departments.
 ✓ To purchase new books as per the needs of different departments and will subscribe to new journals. 	• Substantial number of books purchased.
 ✓ The cataloguing of books in SOUL software. 	• Library is doing this continuously.

2.15 Whether the AQAR was placed in statutory body Yes

* Attach the Academic Calendar of the year as Annexure.

II



Management

Syndicate

Provide the details of the action taken

Has been approved by statutory body

Part – B

Criterion – **I**

<u>1. Curricular Aspects</u>

Level of the Programme	Number of existing Programmes	Number of programmes added during the year	Number of self-financing programmes	Number of value added / Career Oriented programmes
PhD				
PG				
UG	20		4	
PG Diploma				
Advanced Diploma				
Diploma			2	
Certificate				
Others				
Total	20		6	
Interdisciplinary				
Innovative				

1.1 Details about Academic Programmes

1.2 (i) Flexibility of the Curriculum: CBCS/Core/Elective option / Open options (ii) Pattern of programmes:

Pattern	Number of programmes
Semester	25
Trimester	
Annual	1

 1.3 Feedback from stakeholders*
 Alumni
 Parents
 Employers
 Students

 (On all aspects)
 Mode of feedback :
 Online
 Manual
 Co-operating schools (for PEI)

*Please provide an analysis of the feedback in the Annexure

1.4 Whether there is any revision/update of regulation or syllabi, if yes, mention their salient aspects.

Not revised or updated in this academic session by the affiliating university

1.5 Any new Department/Centre introduced during the year. If yes, give details.

DOACC-O level study centre been introduced. Ref No: (NIELIT/O-2066)

Criterion – II

2. Teaching, Learning and Evaluation

2.1 Total No. of permanent faculty

2.2 No. of permanent faculty with Ph.D.

2.3 No. of Faculty Positions Recruited (R) and Vacant (V) during the year

Asst.		Associa	te	Profess	sors	Others		Total	
Profes	sors	Professo	ors						
R	V	R	V	R	V	R	V	R	V
05	04							05	04

Associate Professors

26

Professors

_

Others

3

2.4 No. of Guest and Visiting faculty and Temporary faculty

-	4

2.5 Faculty participation in conferences and symposia:

No. of Faculty	International level	National level	State level
Attended Seminars			-
Presented papers	12	39	-
Resource Persons	-	-	-

2.6 Innovative processes adopted by the institution in Teaching and Learning:

Encouraged ICT enabled teaching-learning

2.7 Total No. of actual teaching days

during this academic year

169

- 2.8 Examination/ Evaluation Reforms initiated by the Institution (for example: Open Book Examination, Bar Coding, Double Valuation, Photocopy, Online Multiple Choice Questions)
- 2.9 No. of faculty members involved in curriculum restructuring/revision/syllabus development as member of Board of Study/Faculty/Curriculum Development workshop
- 2.10 Average percentage of attendance of students

70%

6

N/A

Asst. Professors

43

35

Total

72

Title of the Programme	Programme					
Togramme	appeared	Distinction %	I %	II %	P %	Total
						Pass %
B.A	160	-	3.75	12.50	8.75	25.00
B.Sc + BCA	80	-	48.75	20.00	-	68.75
B.Com	95	-	10.52	26.32	5.26	42.11

2.11 Course/Programme wise distribution of pass percentage:

2.12 How does IQAC Contribute/Monitor/Evaluate the Teaching & Learning processes:

• Departments analyse the results in their departmental meeting under the supervision of IQAC and suggests corrective measures for better performance of students in the examination.

2.13 Initiatives undertaken towards faculty development

Faculty / Staff Development Programmes	Number of faculty benefitted
Refresher courses	05
UGC – Faculty Improvement Programme	
HRD programmes	
Orientation programmes	05
Faculty exchange programme	
Staff training conducted by the university	
Staff training conducted by other institutions	
Summer / Winter schools, Workshops, etc.	32
Others	

2.14 Details of Administrative and Technical staff

Category	Number of Permanent Employees	Number of Vacant Positions	Number of permanent positions filled during the Year	Number of positions filled temporarily
Administrative Staff	31			17
Technical Staff				

3. Research, Consultancy and Extension

3.1 Initiatives of the IQAC in Sensitizing/Promoting Research Climate in the institution

- IQAC propagate various research grants available at UGC as well as other funding agencies
- Research is a significant activity of the college. Many teachers are engaged in research and some are also engaged in guiding research scholars. In Botany & Biotechnology 4 JRF and 1 SRF are actively involved in research.

3.2 Details regarding major projects

	Completed	Ongoing	Sanctioned	Submitted
Number		3		
Outlay in Rs. Lakhs		85.94		

S.No.	Name of the Teacher	Title of the Project	Funding Agency	Amount (Rs)
1	Dr. M.K.	DBT Biotech Hub Project	DBT	36,00,000.00
	Bhattacharya			
2	Dr. M.K.	DBT Twining Project	DBT	42,70,000.00
	Bhattacharya			
3	Dr. M.K.	UGC Major Project	UGC	7,24,000.00
	Bhattacharya			

3.3 Details regarding minor projects

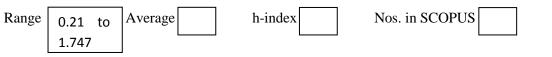
	Completed	Ongoing	Sanctioned	Submitted
Number		1		
Outlay in Rs. Lakhs		1		

S.No.	Name of the Teacher	Title of the Project	Funding Agency	Amount (Rs)
1	Mrs. Sumita Paul Purkayastha	Estimation of Fe and As in groundwater sample of North Karimganj Block, Assam	UGC NERO	1,00,000.00

3.4 Details on research publications

	International	National	Others
Peer Review Journals	12	35	
Non-Peer Review Journals			
e-Journals			
Conference proceedings		2	

3.5 Details on Impact factor of publications:



				6.1	T 1]	
	Nature of the Project	Duration Year		me of the ing Agency	Total grant sanctioned		eived	
	Major projects	3		BT, UGC	85,94,000.0		3,000.00	
	Minor Projects	1.5	U	GC NER	1,00,000.00	5	0,000.00	
	Interdisciplinary Projects							
	Industry sponsored							
	Projects sponsored by the University/ College							
	Students research projects (other than compulsory by the University)							
	Any other(Specify)							
	Total				86,94,000.0	0		
	ooks published i) With ISBN ii) Without ISI niversity Departments receivin UGC-SAP DPE ges Autonomy INSPIRE	3N No.			lited Books Γ-FIST Γ Scheme/fun Γ Star Scheme Other (specif	· ·		
3.10 Revenu	e generated through consultance	y						
3.11 No. of	conferences	Level		Internationa	l National	State	University	College
organize	d by the	Numbe						
C	-	Sponso agencie	-					
Institutio	n	ugener	23					
3.12 No. of f	aculty served as experts, chair	persons or res	ource j	persons	3			
3.13 No. of c	collaborations Inte	rnational	N	ational	Any or	ther		
3.14 No. of 1	inkages created during this yea	ur 2						
3.15 Total bu	udget for research for current y	ear in lakhs:						
From Fund	ling agency 36.63	From Manage	ment o	f University/	College			
Total	36.63							

3.6 Research funds sanctioned and received from various funding agencies, industry and other organisations

3.16 No. of patents received this year

Type of Patent		Number
National	Applied	
National	Granted	
International	Applied	
International	Granted	
Commercialised	Applied	
Commerciansed	Granted	

3.17 No. of research awards/ recognitions received by faculty and research fellows of the institute in the year

Total	International	National	State	University	Dist	College

3.18 No. of faculty from the Institution who are Ph. D. Guides and students registered under them

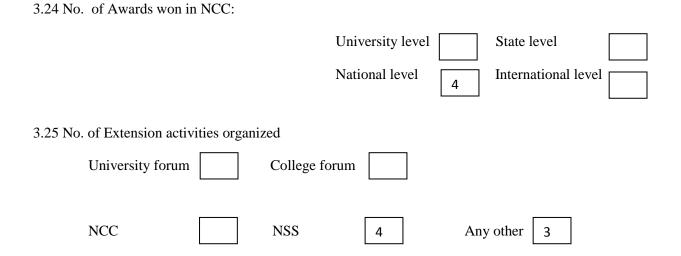
5	
6	

Nil

3.19 No. of Ph.D. awarded by faculty from the Institution

3.20 No. of Research scholars receiving the Fellowships (Newly enrolled + existing ones)

JRF 4 SRF 1	Project Fellows	Any other
3.21 No. of students Participated in NSS events:		
	University level	State level
	National level	International level
3.22 No. of students participated in NCC events:		
	University level	State level
	National level 14	International level
3.23 No. of Awards won in NSS:		
	University level	State level
	National level	International level



3.26 Major Activities during the year in the sphere of extension activities and Institutional Social Responsibility

- NSS Annual camp.
- The participants of Biotech Hub won prizes in inter-college model competition at Silchar, organized by Greens, Silchar

Criterion – IV

4. Infrastructure and Learning Resources

4.1 Details of increase in infrastructure facilities:

Facilities	Existing	Newly created	Source of Fund	Total
Campus area	26 Acr			
Class rooms	31			
Laboratories	22			
Seminar Halls	1			
No. of important equipments purchased $(\geq 1-0 \text{ lakh})$ during the current year.				
Value of the equipment purchased during the year (Rs. in Lakhs)	3.88			
Others	2			

4.2 Computerization of administration and library

Computerised partially

4.3 Library services:

	Existing		Newly	added	Total		
	No.	Value	No.	Value	No.	Value	
Text Books	28570	240000	1010	301214	29580	541214	
Reference Books	1535	19800	20	18965	1555	38765	
e-Books							
Journals	10	9155				9155	
e-Journals							
Digital Database							
CD & Video	10	600	5	500	15	1100	
Others (specify)	17						
CD, Photographs, etc							

4.4 Technology up gradation (overall)

	Total Computers	Computer Labs	Internet	Browsing Centres	Computer Centres	Office	Depart- ments	Others
Existing	129	4	BROAD BAND	1	1	6	114	9
Added								
Total	129	4		1	1	6	114	9

4.5 Computer, Internet access, training to teachers and students and any other programme for technology up gradation (Networking, e-Governance etc.)

- Every department has been provided with computers and internet. Expansion of e-technology enhanced the use of computers in curriculum development, teaching-learning and research.
- Students are encouraged to make use of computers for their seminars and projects.

4.6 Amount spent on maintenance in lakhs :

- i) ICT
- ii) Campus Infrastructure and facilities
- iii) Equipments

iv) Others

Rs. 5.22 lakhs Rs. 0.93 lakh		
Rs. 0.93 lakh	Rs. 5.2	22 lakhs
	Rs. 0.9	93 lakh
	KS. 0.5	

Total :

Rs. 6.15 lakhs

5. Student Support and Progression

- 5.1 Contribution of IQAC in enhancing awareness about Student Support Services
 - The institution publishes its updated prospectus annually.
 - Financial assistance extended to economically weaker students to minimise the dropout rate in the college.
 - A health service unit is there for the student.

5.2 Efforts made by the institution for tracking the progression

 5.3 (a) Total Number of students
 UG
 PG
 Ph. D.
 Others

 (b) No. of students outside the state
 22

 (c) No. of international students

	No	%		No	%
Men	922	65	Women	497	35

	Last Year				This Year						
General	SC	ST	OBC	Physically Challenged	Total	General	SC	ST		Physically Challenged	Total
1094	175	10	242	0	1521	990	172	13	239	05	1419
Demand ratio 1:1 Dropout 0.14%											

5.4 Details of student support mechanism for coaching for competitive examinations (If any)

 The ICGC is continuing its activities to guide the students towards meaningful jobs through conducting seminar, workshop and training.

No. of students benefitted

5.7 Details of campus placement

	Off Campus		
Number of Organizations Visited	Number of Students Participated	Number of Students Placed	Number of Students Placed

5.8 Details of gender sensitization programmes

5.9 Students Activities

5.9.1 No. of students participated in Sports, Games and other events

	State/ University level	3	National level		International level	
	No. of students participa	ated in cul	ltural events			
	State/ University level		National level		International level	
5.9.2	No. of medals /awards w	von by stı	idents in Sports,	Games and	other events	
Sports	: State/ University level		National level		International level	
Cultura	l: State/ University level		National level		International level	

5.10 Scholarships and Financial Support

	Number of students	Amount
Financial support from institution	89	34,560/-
Financial support from government	Applied 70 Minorities 63 SC 30 OBC	30,915/- +
Financial support from other sources		
Number of students who received International/ National recognitions		

5.11 Student organised / initiatives

Fairs	: State/ University level		National level		International level
Exhibitior	n: State/ University level		National level		International level
5.12 No	. of social initiatives under	6			
5.13 Majo	r grievances of students (i	f any) red	ressed:		_Nil

Criterion – VI

6. Governance, Leadership and Management

6.1 State the Vision and Mission of the institution

OUR VISION

- To promote the cause of education in its highest and widest sense.
- To foster feeling of brotherhood and fellowship among different section of students and to inculcate values of liberal humanism, the values of individual liberty, equality, rationality, secularism and democracy.
- To provide quality education.

OUR MISSION

- To develop three H's- head, heart and hand increasing Knowledge refining feeling and imparting practical sense and skill with a mission to turn up new men and women for the new times to come.
- To make arrangement for giving education in all branches of studies, to establish the departments of Arts, Science, Commerce, Technology, Vocational training and courses of studies which open up career opportunities and to raise the status of the institution
- To do all such things which are ancillary or incidental to the attainment of all or any of the above objectives which may be conductive to welfare of the students and the interest of the society.

6.2 Does the Institution has a management Information System

No

6.3 Quality improvement strategies adopted by the institution for each of the following:

6.3.1 Curriculum Development

- Teachers are allowed to participate in BUGS/BOS/BPGS meeting for the development of curriculum
- Different Departments of Science Faculty sent the syllabus to other Universities for their suggestion to improve the same which afterwards sent to Assam University for including the suggestion in the syllabus.

6.3.2 Teaching and Learning

• As the coordinator is in contact with each department, teacher and student, is able to analyze and understand the needs of institution

• Elective courses are available to students irrespective of their honours subjects. This facility enables students to choose the courses of their interest and for their future development.

6.3.3 Examination and Evaluation

- Unit tests and class tests
- Assignment and projects
- Online MCQ

6.3.4 Research and Development

• Faculty members present their plan of work/synopsis before Research Committee, while applying for research fund from various funding agencies

6.3.5 Library, ICT and physical infrastructure / instrumentation

- Library is upgraded with Computers
- There are plans for the construction of New class rooms and labs
- Computer- Labs and -Department are ICT enabled

6.3.6 Human Resource Management

• All faculty members are involved in different activities- Admission Committee, ICGC, Research Cell, Discipline Committee, etc.

- 6.3.7 Faculty and Staff recruitment
 - As per government policy and UGC guidelines
 - Management recruits temporary faculty as per demand

6.3.8 Industry Interaction / Collaboration

• Botany and Biotechnology Department are in touch with Assam Agricultural University, Akbarpur, Karimganj, NIT- Rourkella, SAIF, BSI-Shillong.

6.3.9 Admission of Students

Merit Based Reservation as per Govt. policy

6.4 Welfare schemes for

Teaching	The college has a Thrift and Credit Co-operative society with financial outlay of								
Non teaching	Rs. 3 crores.								
	Medical facility is extended to both teaching and non-teaching staff.								
Students	1. Hostel facility has been provided for both boys and girls.								
	2. Students can also get basic medical facility in the College Health Care Unit.								
	3. College has a poor fund, needy students get financial help from this fund.								
	4. Students also get financial help from different agencies of Central and State								
	Governments.								

6.5 Total corpus fund generated

2.6 lakhs

6.6 Whether annual financial audit has been done

Yes

6.7 Whether Academic and Administrative Audit (AAA) has been done?

Audit Type	Ext	ternal	Internal				
	Yes/No	Agency	Yes/No	Authority			
Academic	No		Yes	IQAC			
Administrative	No		Yes	Management			

Yes

6.8 Does the University/ Autonomous College declare results within 30 days?

For UG Programmes

	No	`
--	----	---

	20		
For PG Progra	ummes Yes	No	

6.9 What efforts are made by the University/ Autonomous College for Examination Reforms?

N/A

6.10 What efforts are made by the University to promote autonomy in the affiliated/constituent colleges?

Nil

6.11 Activities and support from the Alumni Association

Meetings, cultural programmes, debates etc are organised.

6.12 Activities and support from the Parent – Teacher Association

Suggestions are obtained from the Parent-Teacher Association

6.13 Development programmes for support staff

6.14 Initiatives taken by the institution to make the campus eco-friendly

Rain trees are planted in the campus for cultivation of orchids and ferns.

Criterion – VII

7. Innovations and Best Practices

- 7.1 Innovations introduced during this academic year which have created a positive impact on the functioning of the institution. Give details.
 - Students have been sent to summer schools in different institutions/ universities
 - Four outreach programmes conducted.
 - Students' seminars organised
- 7.2 Provide the Action Taken Report (ATR) based on the plan of action decided upon at the beginning of the year

Yes, action taken as per the plan.

7.3 Give two Best Practices of the institution (please see the format in the NAAC Self-study Manuals)

- College introduces a mission of total literacy in computer.
- College encourages student-centric learning, e.g. students seminar, projects and interactive session in guest lectures.

7.4 Contribution to environmental awareness / protection

- Microbial cultures are always disposed off after sterilisation.
- Use of tobacco within the campus is strictly prohibited.
- Cleanliness programme by NCC and NSS volunteers.

7.5 Whether environmental audit was conducted?

No

7.6 Any other relevant information the institution wishes to add. (for example SWOT Analysis)

8. Plans of institution for next year

- Subject to availability of funds, construction of the first floor of Chemistry Building will be taken up.
- > College will continue to encourage seminars by Honours Students of different departments.
- College will continue to organise Guest Lectures.
- > The college will continue the field trips and other training programmes.
- College will purchased new books and journals to fulfil the needs of the students.
- Cataloguing of books will be continued.
- > Extension activities will be continued involving students.
- New class rooms are to be constructed.
- ▶ Laboratories to be equipped with new equipments.
- Research and publication by students will be encouraged.

Sd/-

(DR. BAHARUL ISLAM MAZUMDER)

(DR. MRINAL KANTI BHATTACHARYA)

Sd/-

Cordinator, IQAC

Chairperson, IQAC and Principal i/c

Annexure I

Abbreviations:

CAS	-	Career Advanced Scheme
CAT	-	Common Admission Test
CBCS	-	Choice Based Credit System
CE	-	Centre for Excellence
COP	-	Career Oriented Programme
CPE	-	College with Potential for Excellence
DPE	-	Department with Potential for Excellence
GATE	-	Graduate Aptitude Test
NET	-	National Eligibility Test
PEI	-	Physical Education Institution
SAP	-	Special Assistance Programme
SF	-	Self Financing
SLET	-	State Level Eligibility Test
TEI	-	Teacher Education Institution
UPE	-	University with Potential Excellence
UPSC	-	Union Public Service Commission

KARIMGANJ COLLEGE Academic Calendar 2012-2013 [Prepared by Internal Quality Assurance Cell]

Month			Cal	enda	ar		Holidays		W	or	kir	ng D	ays		Teaching Days
	Su	1	8	15	22	29									
J	М	2	9	16	23	30		M	2	9		16	23	30	
U	Т	3	10	17	24	31		Т	3	1		17	24	31	All Working Days
L	W	4	11	18	25			W	4	1		18	25		(026)
Y	Th	5	12	19	26			Th	5	1		19 20	26		
-	F	6	13	20	27			F	6	1		20	27		
12	Sa	7	14	21	28			Sa	7	1		21	28		
Activity :Ce	elebrat	tion	of 21	st Jul	y- Ma	rtyr's D	ay. Classes of HS	and [Degr	ee	beg	in o	ו 1 st .	luly	
А	C		-	10	10	20	10 Th								
U	Su		5	12	19	26	Janmasthami	М		6		13		27	
G	M T		6 7	13 14	20 21	27 28	15 Th	Т		7		14	21	28	All Working Days
U	W	1	7 8	14 15	21	28 29	Independence	W	1	8			22	29	(24)
S	Th	1 2	8 9	15	22	29 30	Day	Th	2	9		16	23	30	
Т	F	2	9 10	17	23 24	30 31	20 Th	F	3	-	-	17	24	31	
12	Sa	4	11	18	24	21	*Idul-Fitre	Sa	4	1	1	18	25		
Activity						e 2 nd W	eek. Election of	Teach	ers I	Ren	res	enta	tive	to GB.	Classes continue.
Activity			vvei							νcp	103	ciita		.0 00.	
S	Su		2	9	16	23 30		м		3	10	1	7	24	
E	М		3	10	17	24		Т		4	11	- 18		25	All Working Days
P	Т		4	11	18	25		W		5	12			26	(25)
Т	W		5	12	19	26		Th		6	13			27	· · · /
12	Th		6	13	20	37		F		7	14			28	
	F		7	14	21	38		Sa	1	8	15	2	2	29	
	Sa	1	8	15	22	29									
Activity : F	illing u	n of	exar	n for	m of	HS 2 nd ∨	r. HS & TDC Odd	Sem.	In ti	ne I	ast	part	of th	ne mor	th. classes
continue.			CAU									P01 0	51 61		

Month				Ca	lend	ar	Holidays		١	Nor	king	Day	'S	Teaching Days
O C T 12 Activity :	Su M T W Th F Sa	1 2 3 4 5 6	7 8 9 10 11 12 13 ge De	14 15 16 17 18 19 20 bate 5	21 22 23 24 25 26 27 & Cult	28 29 30 31	2 nd Birthday of Mahatma Gandhi 27 th Id-Uz- Zoha 20 th -31th Durga Puja 10th ; KCSU Elec continue till 9th		1 3 4 5 6	8 9 10 11 12 13 Dath	15 16 17 18 19 	 g of K	 CSU Mem	All Working Days (16)
N O V 12	Su M T W Th F Sa	1 2 3	4 5 7 8 9 10	11 12 13 14 15 16 17	18 19 20 21 22 23 24	25 26 27 28 29 30	1th – 13 th Durga Puja 25 th Maharram 28 th Guru Nanak Birthday	M T W Th F Sa	 	 	 14 15 16 17	19 20 21 22 23 24	26 27 29 30	All Working Days (14)
			Α	ctivit	y : Od	d semester	r Examination te	ntative	ely fr	om 3	rd We	ek.		
D E C 12	Su M T W Th F Sa	1	2 3 4 5 6 7 8	9 10 11 12 13 14 15	16 17 18 19 20 21 22	24 31 25 26 27 28	25 th Christmas Day	M T W Th F Sa	1	3 4 5 6 7 8	10 11 12 13 14 15	17 18 19 20 21 22	24 31 26 27 28 29	All Working Days (25)
	I		Activ	ity : (Odd so	emester Ex	amination upto	3 rd W	eek.	Class	es Co	ntinu	le.	

Month			Cale	enda	r		Holidays		V	Vork	king	Days	5	Teaching
														Days
	Su		6	13	20	27	14 th							
	М		7	14	21	28	Makar	М		7		21	28	
J	Т	1	8	15	22	29	Sankranti	Т	1	8	15	22	29	All Working
А	W	2	9	16	23	30	25 th	W	2	9	16	23	30	Days
N	Th	3	10	17	24	31	Birthday of Probhet	Th	3	10	17	24	31	(24)
13	F	4	11	18	25		Mahammed	F	4	11	18			
13	Sa	5	12	19	26		25 th	Sa	5	12	19			
							Republic Day							
Activity : 1	st Janu	ary (Class	es con	tinue	from 1 st J	anuary as per Gene	eral Ro	outin	e. 1 st	unit T	est fo	or 2 nd Se	mester.
College we	eek Mil	ad 8	k Ma	hfil in	the la	ist week. I	Remedial classes fo	or degi	ee st	art a	nd als	o tut	orial cla	sses for
degree ho	nours a	and I	H.S S	tuden	ts beg	gins.								
	Su		3	10	17	24	14 th							
F	м		4	11	18	25	Saraswati Puja	Μ		4	11	18	25	
Е	т		5	12	19	26	15 th	Т		5	12	19	26	All Working
В	w		6	13	20	27	Youth Festival	W		6	13	20	27	Days
	Th		7	14	21	28		Th		7		21	28	(22)
13	F	1	8	15	22			F	1	8		22		
	Sa	2	9	16	23			Sa	2	9	16	23		
Ac	ctivity :	Cla	sses	remai	n susp	ended fro	om 18 th (Tentetive	– dep	endir	ng up	on HS	-II Exa	am sche	dule).
	Su		3	10	17	24 31	10 th							
M	м		4	11	18	25	Maha Sivaratri	Μ		4	11	18	25	
A	т		5	12	19	26	27 th &28 th	Т		5	12	19	26	All Working
R	w		6	13	20	27	Holi/Doljatra	W		6	13	20		Days
C	Th		7	14	21	28	29 th	Th		7	14	21		(23)
H 12	F	1	8	15	22	29	Good friday	F	1	8	15	22		
13	Sa		9	16	23	30		Sa	2	9	16	23	30	
	 	Tho	oritia	al & F	Practic	al Exam o	f AHSEC. Issue of E	l xam f	orm	of TD	C Fve	n Sem	nester C	lasses

Month		(Caler	ndar			Holidays		Working Days				Working	
														Days
A P R I L 13	Su M Tu W Th F Sa	1 2 3 4 5 6	7 8 9 10 11 12 13	14 15 16 17 18 19 20	21 22 23 24 25 26 27	28 29 30	15 th Bengali New Year 24 th Mahabir Jayanti	M Tu W Th F Sa	1 2 3 4 5 6	8 9 10 11 12 13	 16 17 18 19 20	22 23 25 26 27	29 30	All Working Days (24)
Activity : T M A Y 13	herotio Su M Tu W Th F	1 2 3 4 5	Pract 7 8 9 10 11 12	ical E	21 22 23 24 25 26	of AHSEC 28 29 30	& Assam Universit 25 th Buddha Purnima	ty inclu M Tu W Th	1 2 3 4 5	8 9 10 11 12	Seme 15 16 17 18 19	22 23 24 26	29 30	All Working Days (16)
Activity : 3 observed o	Sa r ^d Sem	6 ester	13 • class	20 es 2 nd	27 yr HS		begin.Celebration	Sa	6	13	20	27	lartyer	's Day to be

Month	Total Days	Sundays	Holidays	Working Days	Others	Exam	Teaching Days
June'09	30	04	26	0	0		0
July'09	31	05	0	26	1		25
Aug'09	31	04	03	24	1		23
Sept'09	30	05	0	25	0		25
Oct'09	31	04	11	16	4		12
Nov'09	30	04	12	14	0	7	7
Dec'09	31	05	01	25	0	16	9
Jan'10	31	04	03	24	4		20
Feb'10	28	04	02	22	0	7	15
Mar'10	31	05	03	23	0	9	14
Apr'10	30	04	02	24	0	12	12
May'10	31	05	10	16	1	8	7
Total	365	53	73	239	11	59	169

Total Days	=	365
Total Working Days	=	239
Total Teaching Days	=	169
University & Council Examination Days	=	59
Community Orientation & Extension Activities, College Week, KCSU Election	_	11
	-	11

Sd/-

Cordinator, IQAC

Sd/-

Principal i/c