

KARIMGANJ COLLEGE

ESTD. - 1946 P.O. & DIST. KARIMGANJ :: ASSAM :: PIN - 788710 website : www.karimganjcollege.ac.in E-mail : karimganjcollege@gmail.com Phone : (03843) 262108, Fax : (03843) 267043

Ramanuj Chakravorty M.Com., Ph.D. PRINCIPALI/C.

Date: 29/12/2018

Ry. No. Kc/misc/12/18-19/63

To,

The Director The NATIONAL ASSESSMENT AND ACCREDITATION COUNCIL (NAAC) P.O. Box No. 1075 Nagarbhavi Bangalore – 560072 Karnataka, India

Sub: Submission of AQAR 2016-17 & 2017-18.

Sir,

With reference to the above I have the honour to submit herewith Annual Quality Assurance Report for 2016-17 & 2017-18 in respect of Karimganj College for your kind perusal.

Yours faithfully,

Krjm

(Ramanuj Chakravorty) Principal i/c Karimganj College Principal i/c KARIMGANJ COLLEGE **INTERNAL QUALITY ASSURANCE REPORT (AQAR)**

Submitted to

National Assessment and Accreditation Council (NAAC)

By



Karimganj College, Karimganj, Assam (Re- accredited by NAAC with 'B' Grade with a CGPA of 2.78 in 2010)

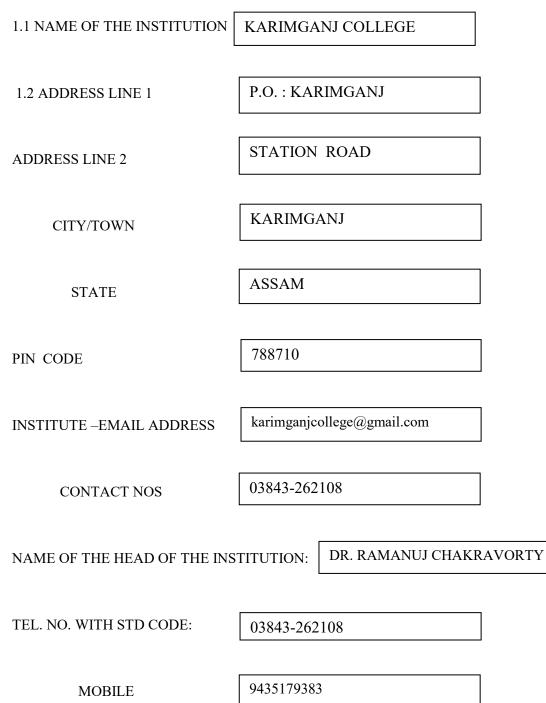
29th December 2018

The Annual Quality Assurance Report (AQAR) of the IQAC July 1, 2017 to June 30, 2018

Part – A

AQAR for the year: 2017-18

1. Details of the Institution



NAME OF THE IQAC CO-ORDINATOR	R: DR. BAHARUL ISLAM MAZUMDER
MOBILE:	9435375152
$1() \Delta (H_M \Delta H \Delta H \Delta H) R H S S = 1 - 1$	qackc@rediffmail.com arimganjcollege.iqac@gmail.com
1.3 NAAC Track ID(For ex. MHCOGN OR	18879)
1.4 NAAC Executive Committee No. & (For Example EC/32/A&A/143 dated This EC no. is available in the right of of your institution's Accreditation Ce	<i>EC/33/RAR//4</i> Dated: 04.09.2010 <i>l</i> 3-5-2004.

1.5WEBSITE ADRESS

www.karimganjcollege.ac.in

Web-link of the AQAR:

http://www.karimganjcollege.ac.in/AQAR

For ex. http://www.ladykeanecollege.edu.in/AQAR2012-13.doc

1.6 Accreditation Details

Sl. No.	Cruala	Grade CGPA		Year of	Validity
51. INO.	Cycle	Urade	COPA	Accreditation	Period
1	1 st Cycle	B^+	-	2004	5 years
2	2 nd Cycle	В	2.78	2010	5 years
3	3 rd Cycle				
4	4 th Cycle				

1.7 Date of Establishment of IQAC:

DD/MM/YYYY

14/10/2004

1.8 Details of the previous year's AQAR submitted to NAACafterthe latest Assessment and Accreditation by NAAC

i.	AQAR_	_2010-11	_(19/12/2011)
ii.	AQAR_	_2011-12 and part of 2012-13	_(16/12/2013)
iii.	AQAR_	_2012-2013	_(21/03/2016)
iv.	AQAR_	_2013-14	_(01/09/2016)
v.	AQAR_	_2014-15	_(06/10/2016)
vi.	AQAR-	2015-16	(22/11/17)
vii.	AQAR-	2016-17	(30/12/18)

1.9 Institutional Status	
University	State Central Deemed Private
Affiliated College	Yes No
Constituent College	Yes No
Autonomous college of UGC	Yes No
Regulatory Agency approved Insti	tution Yes No
(eg. AICTE, BCI, MCI, PCI, NCI)	
Type of Institution Co-education	on Men Women
Urban	Rural Tribal
Financial Status Grant-in-a Grant-in-aic	aid UGC 2(f) \checkmark UGC 12B \checkmark I + Self Financing \checkmark Totally Self-financing
1.10 Type of Faculty/Programme	
Arts Science	Commerce Law PEI (Phys Edu)
TEI (Edu) 🗌 Engineering	g Health Science Management
Others (Specify) B	CA
1.11 Name of the Affiliating Universi	ty ASSAM UNIVERSITY, SILCHAR
1.12 Special status conferred by Cent	ral/ State Government UGC/CSIR/DST/DBT/ICMR etc
Autonomy by State/Central Govt	. / University

 University with Potential for Excellence
 UGC-CPE

 DST Star Scheme
 UGC-CE

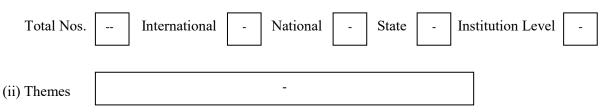
UGC-Special Assistance Programme	DST-FIST	
UGC-Innovative PG programmes	Any other (<i>Specify</i>)	DBT (AIBH)
UGC-COP Programmes		

2. IQAC Composition and Activities

2.1 No. of Teachers	08	
2.2 No. of Administrative/Technical staff	03	
2.3 No. of students	2	
2.4 No. of Management representatives	-	
2.5 No. of Alumni	-	
2. 6 No. of any other stakeholder and community representatives	-	
2.7 No. of Employers/ Industrialists	01	
2.8 No. of other External Experts	02	
2.9 Total No. of members	16	
2.10 No. of IQAC meetings held 05		
2.11 No. of meetings with various stakeholders: Fac	culty 01 Non-Teaching Staf	ff 01
Students	Alumni - Others]
2.12 Has IQAC received any funding from UGC du	uring the year? Yes No	\checkmark
If yes, mention the amount		

2.13Seminars and Conferences (only quality related)

(i) No. of Seminars/Conferences/ Workshops/Symposia organized by the IQAC



2.14 Significant Activities and contributions made by IQAC

- IQAC motivated research publication, so 33 papers were published in National and International Journals by the faculties in addition 01 Book, 03 Edited Books, 13 issues of edited Journals and 09 Book chapters were published.
- 2.15 Plan of Action by IQAC/Outcome

The plan of action chalked out by the IQAC in the beginning of the year towards quality enhancement and the outcome achieved by the end of the year *

Plan of Action	Achievements
<u>Physical</u>	
 Construction of Commerce Classroom, Laboratory and Faculty Room. Construction of New Arts block. Construction of new building of Boys Hostel. Academic College will organize seminars involving Honours students of different departments. College will organise Workshop for Teachers College will organize Educational tours for students of different The College will purchase new books as per the needs of different departments College will organise National Level Research Seminar 	 The work is completed. The construction of ground floor is completed The work is completed Seminars organised by departments. The practice is continued by many departments. Workshop organised by Advanced Institutiona Biotech Hub Educational tours organised for students of Science, Arts and commerce separately. New books purchased UGC & INSA Sponsored 3 Day National Seminar was organised by Physics Dept.

 ✓ The cataloguing of books in SOUL software will be continued. 	 Library is doing this continuously.
* Attach the Academic Calendar of the year as Annex	cure. II
2.15 Whether the AQAR was placed in statutory body	Yes Ves No

Management

✓ Syndicate

Provide the details of the action taken

The report was placed in the meeting of Governing body and after discussion in detail about all aspects it has been approved.

Any other body

-

Criterion – I <u>1. Curricular Aspects</u>

1.1 Details about Academic Programmes

Level of the Programme	Number of existing Programmes	Number of programmes added during the year	Number of self- financing programmes	Number of value added / Career Oriented programmes
PhD				
PG				
UG	20		4	
PG Diploma				
Advanced Diploma				
Diploma			1	
Certificate		1	1	1
Others				
Total	20	1	6	
Interdisciplinary	3		2	1
Innovative				

1.2 (i) Flexibility of the Curriculum: CBCS/Core/Elective option / Open options

Elective option

(ii) Pattern of programmes:

Pattern	Number of programmes
Semester	26
Trimester	
Annual	1

1.3 Feedback from stakeholders* (On all aspects)	Alumni -	Parents -	Employers - Students	
Mode of feedback :	Online -	Manual	Co-operating schools (for PEI)	-

*Please provide an analysis of the feedback in the Annexure

1.4 Whether there is any revision/update of regulation or syllabi, if yes, mention their salient aspects.

Syllabus of certificate course (self-financing) of Computer Literacy Programme has been framed and revised by the college. However, the syllabi of the regular degree programmes is framed by the affiliating university.

1.5 Any new Department/Centre introduced during the year. If yes, give details.

NO

Criterion – II 2. Teaching, Learning and Evaluation

2.1 Total No. of permanent faculty	Total	Asst. Professors	Associate Professors	Professors	Others
	60	35	25		
2.2 No. of permanent faculty with Ph.I	Э.	34			

10

2.3 No. of Faculty Positions Recruited (R) and Vacant (V) during the year

Asst.		Associa	ite	Profes	sors	Others		Total	
Profes	ssors	Profess	ors						
R	V	R	V	R	V	R	V	R	V
01	13							01	13

2.4 No. of Guest and Visiting faculty and Temporary faculty

- 31

2.5 Faculty participation in conferences and symposia:

No. of Faculty	International level	National level	State level
Attended Seminars	05	32	
Presented papers	09	33	
Resource Persons	02	12	

2.6 Innovative processes adopted by the institution in Teaching and Learning:

ICT enabled teaching-learning, Field trip and survey and remedial teaching for slow learners.

2.7 Total No. of actual teaching days during this academic year

2.8 Examination/ Evaluation Reforms initiated by the Institution (for example: Open Book Examination, Bar Coding, Double Valuation, Photocopy, Online Multiple Choice Questions)

2.9 No. of faculty members involved in curriculum restructuring/revision/syllabus development as member of Board of Study/Faculty/Curriculum Development workshop

2.10 Average percentage of attendance of students

2.11 Course/Programme wise distribution of pass percentage:

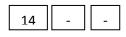
Title of the	Total no. of students		Division				
Programme	appeared	Distinction %	Ι%	II %	III%	Pass %	
B.A	206	N/A	3.7	20.87	11.65	42.23	
B.Sc	131	N/A	38.17	09.16	0.76	48.09	
B.Com	130	N/A	06.92	18.46	11.54	36.92	
BCA	13	N/A	07.69			07.69	

76%

2.12 How does IQAC Contribute/Monitor/Evaluate the Teaching & Learning processes:

- Monitors result analysis by Departments.
- 2.13 Initiatives undertaken towards faculty development

Faculty / Staff Development Programmes	Number of faculty benefitted
Refresher courses	04
UGC – Faculty Improvement Programme	-
HRD programmes	
Orientation programmes	03
Faculty exchange programme	-
Staff training conducted by the university	
Staff training conducted by other institutions	-
Summer / Winter schools, Workshops, etc.	65
Others	



Online

171

2.14 Details of Administrative and Technical staff

Category	Number of Permanent Employees	Number of Vacant Positions	Number of permanent positions filled during the Year	Number of positions filled temporarily
Administrative Staff	26	04		26
Technical Staff				02

Criterion – III 3.Research, Consultancy and Extension

- 3.1 Initiatives of the IQAC in Sensitizing/Promoting Research Climate in the institution
 - IQAC propagates various research grants available at UGC as well as other agencies
 - Research is a significant activity of the college. Many teachers are engaged in research and some are also engaged in guiding research students. In Botany & Biotechnology research fellows are working.
 - Research Journals are published by some departments of the college.
 - IQAC organized workshops for teachers
 - IQAC organised workshop and hands on training programmes for students.

3.2 Details regarding major projects

	Completed	Ongoing	Sanctioned	Submitted
Number	2	1	0	0
Outlay in Rs. Lakhs	56.01	21.61	0	0

S.No.	Name of the Teacher	Title of the Project	Funding Agency	Amount (Rs)
1.	Dr. Mrinal Kanti Bhattacharya	Advanced Institutional Biotech Hub	DBT	21.61

3.3 Details regarding minor projects

	Completed	Ongoing	Sanctioned	Submitted
Number	13	0	0	0
Outlay in Rs. Lakhs	32.04	0	0	0

S.No.	Name of the Teacher	Title of the Project	Funding Agency	Amount (Rs)

3.4 Details on research publications

	International	National	Others
Peer Review Journals	16	17	
Non-Peer Review Journals			
e-Journals			
Conference proceedings	02	04	

3.5 Details on Impact factor of publications:

Range0.275-3.71h-indexNos.in SCOPUS

3.6 Research funds sanctioned and received from various funding agencies, industry and other organisations

Nature of the Project	Duration Year	Name of the funding Agency	Total grant sanctioned	Received
Major projects	3	DBT		21.61
Minor Projects				
Interdisciplinary Projects				
Industry sponsored				
Projects sponsored by the University/ College				
Students research projects (other than compulsory by the University)				
Any other(Specify)				
Total				21.61

04

Chapters in Edited Books

09

3.7 No.	of books published	i) With ISBN No.
5.7 110.	or books published	1 1 1 1 1 1 1 1 1 1

ii) Without ISBN No.

3.8 No. of University Departments receiving funds from

	UGC-SA	AP _	CAS _		Γ-FIST Γ Scheme	-		
3.9 For colleges	Autonor		CPE _			ar Scheme		
	INSPIR	E _	CE _	Any	Other (s	pecify) DB	T Fund	
3.10 Revenue generated th consultancy	rough							
•		Level	International	National	State	University	College	
3.11 No. of conferences		Number		01				
	Sponsoring agencies		-	INSA	-	-	-	
organized by the				UGC				
T (1) (1)								

Institution

 3.12 No. of faculty served as experts, chairpersons or resource persons
 14

 3.13 No. of collaborations
 International

 3.14 No. of linkages created during this year

3.15 Total budget for research for current year in lakhs:

From Funding Agency	21.61	From Management of University/College	0.6
Total	22.21		

3.16 No. of patents received this year

Type of Patent		Number
National	Applied	-
	Granted	-
International	Applied	-
International	Granted	-
Communictional	Applied	-
Commercialised	Granted	-

3.17 No. of research awards/ recognitions received by faculty and research fellows of the institute in the year

Total	International	National	State	University	Dist.	College
-	-	-	-	-	-	-

3.18 No. of faculty from the Institution who are Ph.D. Guides	02
and students registered under them	06
3.19 No. of Ph.D. awarded by faculty from the In	nstitution
3.20 No. of Research scholars receiving the Fello	owships (Newly enrolled + existing ones)
JRF 01 SRF 01	Project Fellows - Any other 02
3.21 No. of students Participated in NSS events:	
	University level 60 State level -
National level	International level _
3.22 No. of students participated in NCC events	:
	University level State level52
National level 14	International level _
3.23 No. of Awards won in NSS:	University level State level -
National level -	International level

3.24 No. of Awards won in 1	NCC:	University level	_ State le	vel	-
Nat	tional level -	International 1	evel		-
3.25 No. of Extension activit	ies organized				
University forum	- College	forum 04			
NCC	NSS	06	Any other	AIBH	

3.26 Major Activities during the year in the sphere of extension activities and Institutional Social Responsibility : Activities on Environmental awareness and Swachchh Bharat by Students under AIBH.

Criterion – IV 4.Infrastructure and Learning Resources

4.1 Details of increase in infrastructure facilities:

Facilities	Existing	Newly created	Source of Fund	Total
Campus area	8.6Acr +0.5 Acr in outskirt			
Class rooms	41			41
Laboratories	42			42
Seminar Halls	01			01
No. of important equipments purchased $(\geq 1-0 \text{ lakh})$ during the current year.				
Value of the equipment purchased during the year (Rs. in Lakhs)				
Others	30	03	RUSA	33

4.2 Computerization of administration and library.

Partly Computerised

4.3 Library services:

	Ex	isting	Newly	added	Total		
	No.	Value	No.	Value	No.	Value	
Text Books	31850	23473555	1498	485510	33348	23959065	
Reference Books	1705	585408	140	181162	1845	766570	
e-Books					18		
Journals	10						
e-Journals							
Digital Database							
CD & Video	30	1630	30	1630	60	3260	

Others (specify)			
Photographs, letter etc			

4.4 Technology up gradation (overall)

	Total Computers	Computer Labs	Internet	Browsing Centres	Computer Centres	Office	Depart- ments	Others
Existing	151	07	31	01	01	07	126	18
Added	01	-	-	-	-		-	-
Total	152	07	31	01	01	07	126	18

4.5 Computer, Internet access, training to teachers and students and any other programme for technology upgradation (Networking, e-Governance etc.)

• Every department has been provided with computers and internet. Expansion of e-technology has enhanced the use of computers in teaching-learning and research. Internet, reprographic facility and ICT related services are maintained and provided by UGC Network Resource Centre of the college.

• Students are encouraged to make use of computers and e-resources for their learning processes

4.6 Amount spent on maintenance in lakhs :

i) ICT	0.526
ii) Campus Infrastructure and facilities	9.391
iii) Equipments	1.827
iv) Others	7.870
Total :	19.615

Criterion – V 5.Student Support and Progression

5.1 Contribution of IQAC in enhancing awareness about Student Support Services

- IQAC supplies data and monitors the publication of prospectus annually wherein students are informed about various student support services available in the college.
- Awareness campaign is carried out to provide financial assistance as well as fee waiver schemes to economically weaker section of students.
- Recipients for different merit awards to encourage students in their studies are selected by IQAC on the basis of their performance in examinations.

5.2 Efforts made by the institution for tracking the progression

The departments keep tracks of the progression of the pass out students as far as practicable, particularly for those who pursue higher education.

5 3 (a) T	otal Number of st		UG	PC	Ĵ	Ph. D.			Others				
5.5 (a) T		uuems	•		2400	-		-	547	'(HS)	,28(N	ELIT)	
(b) N	(b) No. of students outside the state 24												
(c) N	(c) No. of international students Nil												
No % Men 1607 67 Women 793 33													
		Last	Year	: (2016-	-17)				Т	This Y	ear (20	17-18)	
	General SC ST OBC				Physica Challeng		Total	General	SC	ST	OBC	Physically Challenged	Total
	1362	574	05		2356	1335	422	44	594	05	2400		
	Demand ratio 1:1 Dropout 3.21%												

5.4 Details of student support mechanism for coaching for competitive examinations (If any)

- Special coaching classes organised for SC/ST/ Minority students
- Coaching provided for TET examination

No. of student's beneficiaries

150

5.5 No. of students qualified in these examinations



5.6 Details of student counselling and career guidance

No. of students benefitted



5.7 Details of campus placement

CAT _ Others _

The ICGC cell organised programmes on

Drug Counselling against addiction • and Alcoholism.

Career opportunities in Defence sector •

	On campus		Off Campus
Number of Organizations Visited	Number of Students Participated	Number of Students Placed	Number of Students Placed
-	-	-	-

5.8 Details of gender sensitization programmes

5.9 Students Activities

5.9.1	No. of students participation	ted in S	ports, Games and oth	her ever	nts	
	State/ University Level	46	National Level	-	International Level	-
No. of st	udents participated in cultur	ral ever	its			
	State/ University Level	-	National Level	-	International Level	-
5.9.2	No. of medals /awards w	on by s	tudents in Sports, Ga	ames an	d other events	
Sports : S	State/ University Level	08	National Level	-	International Level	-
Cultur	al: State/ University Level	-	National Level		International Level	_

5.10 Scholarships and Financial Support

	Number of students	Amount (Rs.)
Financial support from institution	51	40,080/-
Financial support from government	639 (Scholarship) 756 (Free Studentship)	15,11,048/-
Financial support from other sources	01	4000/-
Number of students who received International/ National recognitions		

5.11 Student organised / initiatives

Fairs: State/ University level N	Tational Level - International Level -
Exhibition: State/ University level 02	National Level _
5.12 No. of social initiatives undertaken5.13 Major grievances of students (if any)	

On demands of the students

i). Number of seats increased ii) Garbage bins installed.

Criterion - VI <u>6. Governance, Leadership and Management</u>

6.1 State the Vision and Mission of the institution

OUR VISION

- To promote the cause of education in its highest and widest sense.
- To foster feeling of brotherhood and fellowship among different section of students and to inculcate values of liberal humanism, the values of individual liberty, equality, rationality, secularism and democracy.
- To provide quality education.

OUR MISSION

- To develop three H,s- head, heart and hand increasing Knowledge refining feeling and imparting practical sense and skill with a mission to turn up new men and women for the new times to come.
- To make arrangement for giving education in all branches of studies, to establish the departments of Arts, Science, Commerce, Technology, Vocational training and courses of studies which open up career opportunities and to raise the status of the institution
- To do all such things which are ancillary or incidental to the attainment of all or any of the above objectives which may be conductive to welfare of the students and the interest of the society.

6.2 Does the Institution has a Management Information System

No

- 6.3 Quality improvement strategies adopted by the institution for each of the following:
- 6.3.1 Curriculum Development

Members attend Board of Undergraduate Studies and Academic Committee meetings and contribute in framing curriculum.

6.3.2 Teaching and Learning

The decision of Teachers Council meeting on Teaching and Learning process is further discussed in HOD meetings with the principal and the decisions get implemented in each department.

6.3.3 Examination and Evaluation

- Unit tests and class tests
- Assignment, projects and students' seminars.

6.3.4 Research and Development

- Teachers carryout research work under major and minor research schemes.
- Students participate in UG research through project work.

6.3.5 Library, ICT and physical infrastructure / instrumentation

- Library is upgraded with more books
- New class rooms, Hostels & Laboratories are constructed

6.3.6 Human Resource Management

• Faculty members participated in Human resource management such as different recruitment processes, Training programmes etc.

6.3.7 Faculty and Staff recruitment

- It depends on government policy and guidelines
- Management recruits temporary faculty and staff as per demand

6.3.8 Industry Interaction / Collaboration

Students have been sent to industry for job training

6.3.9 Admission of Students

Merit Basis & Govt Reservation policy

6.4 Welfare schemes for :

Teaching	Cooperative Society, GPF, GIS, NPS
Non-teaching	Cooperative Society, GPF, GIS, NPS
Students	 Hostel facility is provided for both boys and girls. Students can also get basic medical facility in the College Health Care Unit. Yoga and Gymnasium Centres are functioning.

6.5 Total corpus fund generated:

1,16,30,055/-

6.6 Whether annual financial audit has been done:

No

6.7 Whether Academic and Administrative Audit (AAA) has been done?

Audit Type	Ex	ternal	In	ternal
	Yes/No	Agency	Yes/No	Authority
Academic	No	-	Yes	Principal
Administrative	No	-	Yes	Governing Body

6.8 Does the University/Autonomous College declare results within 30 days?

For UG Programmes

No

For PG Programmes Yes No

Yes

6.9 What efforts are made by the University/ Autonomous College for Examination Reforms?

Semester examination result is declared by our affiliating university in CGPA

6.10 What efforts are made by the University to promote autonomy in the affiliated/constituent colleges?

Nil			

_

_

6.11 Activities and support from the Alumni Association

Alumni Association keeps close touch with the College

6.12 Activities and support from the Parent – Teacher Association

6.13 Development programmes for support staff

6.14 Initiatives taken by the institution to make the campus eco-friendly

College organizes tree plantation progamme & environmental awareness campaign

Criterion – VII 7.Innovations and Best Practices

7.1 Innovations introduced during this academic year which have created a positive impact on the functioning of the institution. Give details.

- Hands on training programme organised for the students .
- UGC, RUSA and DBT funds are managed completely through PFMS mode.
- College office is partially automated and ICT enabled.
- Remedial classes for slow learners are organised through remedial coaching centre of the college.

7.2 Provide the Action Taken Report (ATR) based on the plan of action decided upon at the beginning of the year

Plans		Action
Acaden	nia	Academic
	College will continue to organise seminars by Honours Students of different departments.	Students seminars organised
	College will continue to organise Guest Lectures. The college will continue the field trips and other training programmes. College will purchase new books and journals to fulfil the needs of the students.	 Guest lectures organised Field trips and educational tours organised New books purchased
> Physica >	Extension activities will be continued involving students. The teachers will be motivated further for research. al Construction work of the Arts Block. If funds permit, laboratories to be equipped with new equipments.	 Two extension activities conducted involving students National seminar organised and teachers participated in national and international seminars Physical Work in progress To be started with availability of fund

7.3 Give two Best Practices of the institution (please see the format in the NAAC Self-study Manuals)

- Arrangement of guest lectures and Student Seminar
- Overall academic activities of the institution are monitored by Teachers' council.

7.4 Contribution to environmental awareness / protection

• Awareness & Tree plantation programmes are arranged

7.5 Whether environmental audit was conducted?

NO

- 7.6 Any other relevant information the institution wishes to add. (For example SWOT Analysis)
 - College practices participatory management in its functioning.
 - Vacant posts created due to superannuation of teaching and non-teaching staff are not filled up in time by the Govt.

8. Plans of institution for next year,

Academic

- > College will continue to organise Guest lectures, Seminars, workshops different departments.
- > College will continue to organise the field trips, Educational tours and other training programmes.
- > College will purchase new books and journals to fulfil the needs of the students.
- > Extension activities will be continued involving students.
- > The teachers will be motivated further for research.

Physical

- Construction work of the Arts Block.
- > Renovation of Physics, Chemistry, Commerce and Arts Block to be carried out.
- > If funds permits, laboratories to be equipped with more equipment's.
- Smart classes to be set up.
- ➢ Library building will be renovated.
- > If funds permit, laboratories to be equipped with new equipments.
- > More Computers and ICT tools to be purchased.

Sd/-

(**Dr. Sujit Tewari**) *Coordinator, IQAC* Sd/-

(Dr. Ramanuj Chakravarty) Chairperson, IQAC

<u>Annexure I</u>

Abbreviations:

CAS	-	Career Advanced Scheme
CAT	-	Common Admission Test
CBCS	-	Choice Based Credit System
CE	-	Centre for Excellence
COP	-	Career Oriented Programme
CPE	-	College with Potential for Excellence
DPE	-	Department with Potential for Excellence
GATE	-	Graduate Aptitude Test
NET	-	National Eligibility Test
PEI	-	Physical Education Institution
SAP	-	Special Assistance Programme
SF	-	Self Financing
SLET	-	State Level Eligibility Test
TEI	-	Teacher Education Institution
UPE	-	University with Potential Excellence
UPSC	-	Union Public Service Commission

KARIMGANJ COLLEGE Academic Calendar 2017-2018 [Prepared by Internal Quality Assurance Cell]

Month				Calen	dar				Holidays			V	Vork	ing D	ays			Teaching Days
	Su		2	9	16	5 23	3 3	0		М		3	1	.0	17	24	31	
J	М		3	10	17	24	43	1		Т		4	1	.1	18	25		
U	т		4	11	18	3 2!	5			W		5	1		19	26		All
L Y	W		5	12	19					Th		6			20	27		Working
17	Th			13	20					F		7			20 21	27		Days (26)
17			6								1	-						(20)
	F		7	14	21					Sa	1	8	_	.5	22	29		
	Sa	1	8	15	22	2 29	9											
Activity:	21 st Ju	ıly f	Martyr					& D	egree begin on	1 st Ju	ly.							
	Su		6	13	20) 2	7		41	Μ		7	1	4 2	21	28		All
A	Μ		7	14	22	L 2	8		15 th	Т	1	8	1	5 2	22	29		Working
U	Т	1	8	15	22	2 2	9		Independe-	W	2	9	1	5 2	23	30		Days
G U	W	2	9	16	23	3 3	0		nce Day	Th	3	10	1	7 2	24	31		(27)
S	Th	3	10	17	24	1 3	1			F	4	11	1	8 2	25			
T	F	4	11	18	25	5				Sa	5	12	1	9 2	26			
17	Sa	5	12	19	26										-			
Activity:								Clas	ses continue.								_	
S		u	3		10	17	24				Μ		4	11			25	All
Ē	Ν	Λ	2		11	18	25		2 ND		Т		5	12	1	.9 -		Working
Р	Т	•	5	5	12	19	26		ے Id-Uz-Zoha		W		6	13	2	20 -		Days
17	V	V	6	5	13	20	27		26 th Sep		Th		7	14	2	21 -		(20)
	Т	ĥ	7	7	14	21	28		То		F	1	8	15	2	22 -		
	F		1 8	3	15	22	29		21 Oct		Sa		9	16	2	23 -		
	S	а	2 9	Э	16	23	30		21 000									
Activity: part of th	Electi ne mo	on nth	of Tea , 22 nd k	chers (CSU	Rep Elect	resen ion, 2	tative 25 th O	e to lath	GB Filling up Ex Taking of KCSU	am fo Mem	orm ber	of HS s.	2 nd y	r. HS	8.1	۲DC o	dd sem	. In the last
0	S	u	1 8	3	15	22	29		2 nd		Μ				2	23 3	30	
O C	Ν	Λ	2 9	Э	16	23	30		Z Birthday of		Т				2	24 3	31	All
т	Т		3 1	10	17	24	31		Mahatma		w				2	25		Working
17	V	V	4 1	11	18	25			Gandhi		Th				2	26		Days
		ĥ			19	26					F					27		(08)
	F				20	27					Sa					28		
		а			21	28									-			
					4 1	20												

Month				Caler	ndar			Holidays			1	Nork	ing Da	ays			Teaching Days
N O	Su M			6	12 13	19 20	26 27	4 th	-	M T		6 7	13 14	20 21	27 28	5	All Working
V	Т				14	21	28	Guru Nanak	'	W	1	8	15	22	29		Days
17	W		1	8	15	22	29	Birthday	-	Th	2	9	16	23	30)	(25)
	Th		2	9	16	23	30		I	F	3	10	17	24			
	F		3	10	17	24				Sa		11	18	25			
	Sa				18	25											
Activity:		me					-	from 3 rd week.									1
_	Su		3	10			4 31	2 nd	I	M		4	11	18			
D	М		4	11				_	-	Т		5	12	19	26	,	
E C	Т		5	12	19	92	6	Birthday of Prophet	'	W		6	13	20	27	,	All Workin
17	W		6	13	20) 2	7	Muhammad	-	Th		7	14	21	28	}	Days
_/	Th		7	14	22	12	8	25 th	I	F	1	8	15	22	29)	(24)
	F	1	8	15	22	2 2	9	Christmas		Sa		9	16	23	30)	
	Sa	2	9	16	23	3 3	0										
J	М	1	8	15			9 0	26 th	Т	2	9 1(30		
A N 18	W Th F	2 3 4 5 6	9 10 11 12 13	18 19	24 2! 2(43 5 6	1	Republic Day	W Th F Sa	3 4 5 6	1: 1: 1:	1 1 2 1	82 9-	25 27	31		Days
N 18 Activity:	W Th F Sa Classes Iilad &	3 5 6 5 6 M	10 11 12 13 ontinu ahfil	17 18 19 20 Je fro in th	24 2! 2(2 [°] m 1 ^s	4 3 5 6 7	1 uary as p	Republic	Th F Sa	4 5 6	1: 1: 1: nit te	1 1 2 1 3 2 st for	82 9- 02	25 27 4th 8	k 6 th 3		Workin Days (26) ter. Colleg
N 18 Activity: week, N	W Th F Sa Classes lilad & and H.	3 4 5 6 M S S	10 11 12 13 ontinu ahfil tudeu	17 18 19 20 ue fro in th nts. 4	2, 2(2) m 1 ^s e las	4 3 5 7 † Jan i t we	1 uary as p ek. Rem 25	Republic Day Per general routi	Th F Sa ine. 1 st	4 5 6 ree M	1: 1: 1: nit te	1 1 2 1 3 2 st for and 5	8 2 9 - 0 2 • 2nd , also	25 27 4th 8 tuto 19	c 6th s rial c 26	lasses	Workin Days (26) ter. Colleg
N 18 Activity: week, N honours	W Th F Sa Classes lilad & and H.	3 4 5 6 M S S	10 11 12 13 ontinu ahfil tude	17 18 19 20 ue fro in th nts. 4 5	24 21 27 e las 11 12	4 3 5 7 t Jan u t we 18 19	1 uary as p ek. Rem 25 26	Republic Day Per general routi	Th F Sa ine. 1 st	4 5 6 ree M	1: 1: 1: nit te	1 1 2 1 3 2 st for and 5 6	8 2 9 - 0 2 2nd, also 12 13	25 27 4 th 8 tuto 19 20	c 6 th 9 rial c 26 27	lasses	Workin Days (26) ter. Colleg
N 18 Activity: week, N honours F E B	W Th F Sa Classes lilad & and H. Su M T	3 4 5 6 M S S	10 11 12 13 ontinu ahfil tudei	17 18 19 20 ue fro in th nts. 4 5 6	24 21 20 27 m 1 ^s e las 11 12 13	4 3 5 7 t Janu t we 18 19 20	1 uary as p ek. Rem 25 26 27	Republic Day per general routi edial Classes fo	Th F Sa ine. 1 st	4 5 6 ree M	1: 1: 1: nit te	1 1 2 1 3 2 st for and 5	8 2 9 - 0 2 • 2nd , also	25 27 4 th 8 tuto 19 20 21	c 6th s rial c 26	lasses	Workin Days (26) ter. Colleg for degree
N 18 Activity: week, N nonours F E	W Th F Sa Classes lilad & and H.	3 4 5 6 M S S	10 11 12 13 ontinu ahfil tudei	17 18 19 20 ue fro in th nts. 4 5 6	24 21 27 e las 11 12	4 3 5 7 t Janu t we 18 19 20 21	1 uary as p ek. Rem 25 26	Republic Day per general routi edial Classes fo	Th F Sa ine. 1 st r degr	4 5 6 ree M	1: 1: nit te start	1 1 2 1 3 2 st for and 5 6	8 2 9 - 0 2 2nd, also 12 13	25 27 4 th 8 tuto 19 20	c 6 th 9 rial c 26 27	lasses	Workin Days (26) ter. Colleg for degre
N 18 Activity: week, N nonours F E B	W Th F Sa Classes lilad & and H. Su M T	3 4 5 6 5 6 M	10 11 12 13 ontinu ahfil tuder	17 18 19 20 ue fro in th nts. 4 5 6 7	24 21 20 27 m 1 ^s e las 11 12 13	4 3 5 7 t Janu t we 18 19 20	1 uary as p ek. Rem 25 26 27	Republic Day per general routi edial Classes fo	Th F Sa ne. 1 st r degr	4 5 6 ree M T W	1: 1: 1: nit te start	1 1 2 1 3 2 st for and 5 6 7	8 2 9 - 0 2 2nd, also 12 13 	25 27 4 th 8 tuto 19 20 21	c 6 th 9 rial c 26 27	lasses	Workin Days (26) ter. Colleg for degree All Workin Days
N 18 Activity: week, N nonours F E B	W Th F Sa Classes lilad & and H. Su M T W	3 4 5 6 M S S	10 11 12 13 ontinu ahfil tude	17 18 19 20 Je fro in th nts. 4 5 6 7 8	24 21 20 20 m 1^s e las 11 12 13 14	4 3 5 7 t Janu t we 18 19 20 21	1 uary as p ek. Rem 25 26 27	Republic Day per general routi edial Classes fo	Th F Sa ine. 1 st r degr	4 5 6 ree M T W Th	1: 1: nit te start	1 1 2 1 3 2 st for and 5 6 7 8	8 2 9 - 0 2 7 2 nd , also 12 13 15	25 27 4 th 8 tuto 19 20 21 22	c 6 th 9 rial c 26 27	lasses	Workin Days (26) ter. Colleg for degre

Month	Calendar					Holidays	Working Days					Teaching Days	
M A R C H 18	Su M T W Th F Sa	4 5 7 1 8 2 9 3 10	11 12 13 14 15 16) 17	18 19 20 21 22 23 24	25 26 27 28 29 30 31	2 nd Holi/ Doljatra 29 th Mahabir Jayanti 30 th Good Friday	M T Th F Sa	1 3	5 6 7 8 9 10	12 13 14 15 16 17	19 20 21 22 23 24	26 27 28 31	All Working Days (24)
Activity:	Theoretic	al & Pra	ctical I	Exam	of AHSE	C. Issue of Exam fo	orm of TD	C Ev	en Sei	neste	r Clas	ses.	
A P R I L 18	Su 1 M 2 T 3 W 4 Th 5 F 6 Sa 7	8 9 10 11 12 13 14	15 16 17 18 19 20 21	22 23 24 25 26 27 28	29 30	15 th Bengali New Years Day 30 th Buddha Purnima	M T Th F Sa	2 3 4 5 6 7	9 10 11 12 13 14	16 17 18 19 20 21	23 24 25 26 27 28		All Working Days (24)
Activity:	Theoretic	al & Pra	ictical I	Exam	of AHSE	C & Assam Univers	sity inclu	ding	even s	semes	ster.		
M A Y 18	Th F Sa	6 7 1 8 2 9 3 10 4 11 5 12	18 19	20 21 22 23 24 25 26	27 28 29 30 31	10 th Buddha Purnima 20 th to 31 st Summer Break	M T Th F Sa	1 2 3 4 5	7 8 9 11 12	14 15 16 17 18 19	 		All Working Days (16)
			classes	2 nd H	S Classes	s Begin. Celebratio	on of Rab	indra	a Jaya	nti on	9 th ar	nd Marty	yer's day to
be obser	ve on 19 th	•											
J U N E 18		3 4 5 6 7 1 8 2 9	10 11 12 13 14 15 16	17 18 19 20 21 22 23	24 25 26 27 28 29 30	26 th Idul-Fitor 1 st to 30 th Summer Break	M T W Th F Sa				 	 	All Working Days (0)

Month	Total Days	Sundays	Holidays	Working Days	Others	Exam	Teaching Days
July'16	31	05		26	01		25
Aug'16	31	04	01	27	01		26
Sept'16	30	04	06	20			20
Oct'16	31	05	18	08	03		05
Nov'16	30	04	01	25		07	18
Dec'16	31	05	02	24	07	16	08
Jan'17	31	04	01	26			19
Feb'17	28	04	01	23		07	16
Mar'17	31	04	03	24		09	15
Apr'17	30	05	01	24		12	12
May'17	31	04	11	16	01	08	07
June' 17	30	04	26				
Total	365	52	71	243	13	59	171

Total Days	=	365
Total Working Days	=	243
Total Teaching Days	=	171
University & Council Examination Days	=	59
Community Orientation & Extension Activities, College Week,		
KCSU Election	=	13

Sd/-*Cordinator, IQAC* Karimganj College **Sd/-***Principal i/c* Karimganj College